

# **Frameless Neo-Angle**



Oasis Neo Angle shower enclosures are available with glass-to-glass or pivot hinges, with or without transoms or headers, secured with channel and/or clips. In photo: header and channel system with pivot hinges.







# **Build with the Best**

- Highest Quality Components
- 3/8 Inch or 1/2 Inch Heavy Glass
- Virtually Maintenance Free
- Professional Installation
- Fully Warranted



**Headers and Channels** 

Extrusions are made from either anodized aluminum or optional solid brass, available in a wide variety of finishes. We also offer upgrades to clip systems that can be used with or without channels.




**Precision Hardware** Oasis enclosures employ

durable precision-machined brass hinges to ensure longterm, dependable, and trouble-free service. Available in wall mount, pivot, and glass-to-glass.



**Towel Bars, Pulls & Handles** Oasis enclosures can be outfitted with a variety of towel bars, door handles and pull combinations. Styles are available in a wide variety of finishes with or without metal washers.



Safety Tempered Glass Oasis offers dozens of glass options in 3/8 and 1/2 inch heavy glass, in both standard and low iron options with polished edges. Optional permanent glass protectant reduces cleaning time up to 90%.



### oasisshowerdoors.com

## **Oasis Neo-Angle Specifications:**

#### Frameless

Oasis Frameless Neo-Angele Enclosures feature 3/8" thick safety tempered glass with polished edges. Hinges and handles are solid brass and are custom plated to match project finishes. All extrusions are anodized aluminum to resist corrosion. Mildew Resistant Silicone is used to seal extrusion to tile. Enclosures are templated for precise measurement by Oasis Shower Doors.

#### Available Options and Upgrades:

1/2" glass, decorative towel bar/handle, permanent surface protectant (reduces cleaning time by up to 90%), mounting clips, obscure & pattern glass.

Oasis Shower Doors: 800-876-8420 info@oasisshowerdoors.com

#### **Builder Resources**

Visit OasisShowerDoors.com for more online specs and other builder and architectural resources.

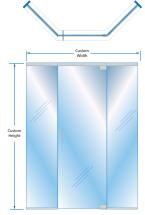


Standard commercial hardware includes through-the-glass D-pulls, D-pull and towel bar combo, or towel bar separately, in specified finishes. Decorative towel bar/handle upgrades available.

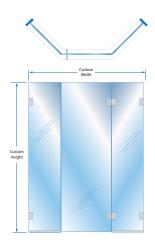


Note: Panel stabilizer bar recommended for headerless designs that hinge door off of panel.

Typical configurations shown. Custom configurations available for any Oasis enclosure.



Pivot Hinge / Header/Channel



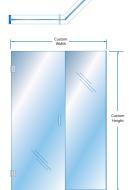
Glass-to-Glass Hinges / Channel /Clips



Brass tubular hardware with overlaid finish

#### Springfield, MA

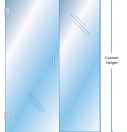
646 Springfield St., Feeding Hills MA 01030 t 413.786.8420 f 413.786.7201 Toll Free 800.876.8420



**Boston South Shore, MA** 

Toll Free 888.340.2701

t 781.340.2700 f 781.340.0808



2/3 / Wall-Mount Hinge / Channel System

47 Newbury St., Peabody MA 01960 t 978.817.2436 f 978.587.3602 Toll Free 888.340.2701

#### Hartford, CT

Custom / Header & Channel System

195 W. Main St., Avon CT 06001 t 860.676.1410 f 860.677.5869 Toll Free 800.876.8420